









EM F©CELL











Applications

- · Mobile clinical workstation
- Oral irrigator
- · Portable hemodialysis machine
- Breath Machine
- Medical computer monitor

GTIN CODE

MW Search: https://www.meanwell.com/serviceGTIN.aspx

Features

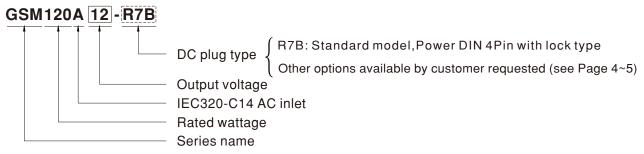
- 3 pole AC inlet IEC320-C14, Class I power unit
- Medical safety approved (2 x MOPP) according to ANSI/AAMI ES60601-1 and IEC/BS EN/EN60601-1
- Extremely low leakage current
- No load power consumption<0.15W
- Energy efficiency level VI and meet CoC Version 5
- -30~+70°C wide range working temperature
- Protections: Short circuit / Overload / Over voltage / Over temperature
- · LED indicator for power on
- · Lifetime > 95 K hours
- Various DC plug quick adapter accessory available (Plug kit sold sperately, please refer to : https://www.meanwell.com/upload/pdf/DC_plug.pdf)
- 3 years warranty

Description

GSM120A is a highly reliable, 120W desktop style single-output green medical adaptor series. This product is equipped with a 3-pin (with FG) standard IEC320-C14 power plug, adopting the input range from 80VAC to 264VAC. The entire series supplies different output voltages between 12VDC and 48VDC that can satisfy the demands for various kinds of medical electrical devices. The circuitry design meets the international medical standards (2*MOPP), having an ultra low leakage current (<100#A), fitting the medical devices in direct electrical contact with the patients.

With the efficiency up to 91.5% and the extremely low no-load power consumption below 0.15W, GSM120A is compliant with USA EISA 2007/DoE, Canada NRCan, Australia and New Zealand MEPS, EU ErP, and meet Code of Conduct (CoC) Version 5. The supreme feature allows the adaptor to save the energy when it is either under the operating mode or the standby mode. The entire series utilizes the 94V-0 flame retardant plastic case. GSM120A is approved with the international medical safety certificates.

Model Encoding





SPECIFICATION

| ORDER NO. | <u>. </u> | GSM120A12-R7B | GSM120A15-R7B | GSM120A20-R7B | GSM120A2 | 24-R7B | GSM120A48-R7B | | | |
|-------------------|--|--|-------------------------|--|----------|----------------------------------|-------------------------------------|--|--|--|
| | SAFETY MODEL NO. | GSM120A12 | GSM120A15 | GSM120A20 | GSM120A2 | 24 | GSM120A48 | | | |
| ОИТРИТ | DC VOLTAGE Note.2 | 12V | 15V | 20V | 24V | | 48V | | | |
| | RATED CURRENT | 8.5A | 7A | 6A | 5A | | 2.5A | | | |
| | CURRENT RANGE | 0 ~ 8.5A | 0~7A | 0 ~ 6A | 0 ~ 5A | | 0 ~ 2.5A | | | |
| | RATED POWER (max.) | 102W | 105W | 120W | 120W | | 120W | | | |
| | RIPPLE & NOISE (max.) Note.3 | 100mVp-p | 120mVp-p | 180mVp-p | 180mVp-p | | 200mVp-p | | | |
| | VOLTAGE TOLERANCE Note.4 | | ±5.0% | ±5.0% | ±3.0% | | ±2.5% | | | |
| | LINE REGULATION Note.5 | | ±1.0% | ±1.0% | ±1.0% | | ±1.0% | | | |
| | LOAD REGULATION | ±5.0% | ±5.0% | ±4.0% | ±3.0% | | ±2.5% | | | |
| | | 1500ms, 30ms / 230VAC | | 10ms, 30ms / 115VAC at full load | | | | | | |
| | • | · | | | | | | | | |
| | HOLD UP TIME (Typ.) VOLTAGE RANGE Note.7 | 40ms / 230VAC 24ms / 115VAC at full load 80 ~ 264VAC | | | | | | | | |
| | | | | | | | | | | |
| | FREQUENCY RANGE | 47 ~ 63Hz | | | | | | | | |
| INPUT | POWER FACTOR (Typ.) | | PF>0.97 / 115VAC at fu | | 000/ | | 0.4.50/ | | | |
| | EFFICIENCY (Typ.) | 88% | 89% | 89% | 90% | | 91.5% | | | |
| | AC CURRENT (Typ.) | | | | | | | | | |
| | INRUSH CURRENT (Typ.) | Cold start 35A / 115VAC 70A / 230VAC | | | | | | | | |
| | LEAKAGE CURRENT(max.) | Earth leakage current < 115 \(\mu A \) /264VAC , Touch current < 100 \(\mu A \) /264VAC | | | | | | | | |
| | OVERLOAD | 105 ~ 160% rated output power | | | | | | | | |
| | OVERLOAD | Protection type : Hiccup mode, recovers automatically after fault condition is removed | | | | | | | | |
| PROTECTION | OVER VOLTAGE | 105 ~ 135% rated output voltage | | | | | | | | |
| | OVER VOLIAGE | Protection type: Shut down o/p voltage, re-power on to recover | | | | | | | | |
| | OVER TEMPERATURE | Shut down o/p voltage, re-power on to recover | | | | | | | | |
| | WORKING TEMP. | -30 ~ +70°C (Refer to "□ | erating Curve") | | | | | | | |
| | WORKING HUMIDITY | 20% ~ 90% RH non-condensing | | | | | | | | |
| NVIRONMENT | STORAGE TEMP., HUMIDITY | -40 ~ +85°C, 10 ~ 95% RH non-condensing | | | | | | | | |
| | TEMP. COEFFICIENT | ±0.03% / °C (0~40°C) | | | | | | | | |
| | VIBRATION | 10 ~ 500Hz, 2G 10min./1cycle, period for 60min. each along X, Y, Z axes | | | | | | | | |
| | OPERATING ALTITUDE Note.8 | • | | | | | | | | |
| | | IEC 60601-1:2005+A1,TUV BS EN/ EN 60601-1:2006+A1+A12+A2,ANSI/AAMI ES60601-1:2005/A2:2021, | | | | | | | | |
| | SAFETY STANDARDS | CAN/CSA C22.2 No. 60601-1:2014+A2,EAC TP TC 004 approved | | | | | | | | |
| | ISOLATION LEVEL | Primary-Secondary: 2xMOPP, Primary-Earth: 1xMOPP | | | | | | | | |
| | WITHSTAND VOLTAGE Note. 9 | I/P-O/P:4KVAC I/P-FG:2KVAC O/P-FG:0.5KVAC | | | | | | | | |
| | ISOLATION RESISTANCE | I/P-O/P:100M Ohms / 500VDC / 25°C / 70% RH | | | | | | | | |
| | | Parameter | Standa | rd | | Test Level / Note | | | | |
| | | Conducted emission | | N55011 (CISPR11), FCC PART 15 / 2, CAN ICES-3(B)/NMB-3(B) | | Class B | | | | |
| | EMC EMISSION | Radiated emission | | N55011 (CISPR11), FCC PART 15 / 2, CAN ICES-3(B)/NMB-3(B) | | Class B | | | | |
| SAFETY & | | Harmonic current | BS EN/ | EN61000-3-2 | | Class A | | | | |
| EMC (Note. 10) | | Voltage flicker | BS EN/ | EN61000-3-3 | | | | | | |
| | EMC IMMUNITY | BS EN/EN60601-1-2, BS EN/EN61204-3 | | | | | | | | |
| | | Parameter | Standa | rd | Te | est Level / No | ote | | | |
| | | ESD | BS EN/ | EN61000-4-2 | L | evel 4, 15KV | air ; Level 4, 8KV contac | | | |
| | | | | | | Level 3, 10V/m(80MHz~2.7GHz) | | | | |
| | | RF field susceptibility | y BS EN/EN61000-4-3 | | Ta | Table 9, 9~28V/m(385MHz~5.78GHz | | | | |
| | | EFT bursts | BS EN/ | BS EN/EN61000-4-4 | | | Level 3, 2KV | | | |
| | | Surge susceptibility | BS EN/ | BS EN/EN61000-4-5 | | | Level 3, 1KV/Line-Line, 2KV/Line-FG | | | |
| | | Conducted susceptibili | ty BS EN/ | EN61000-4-6 | L | Level 3, 10V | | | | |
| | | Magnetic field immunit | y BS EN/ | EN61000-4-8 | L | Level 4, 30A/m | | | | |
| | | Voltage dip, interruptio | | EN61000-4-11 | 10 | 00% dip 1 per | riods, 30% dip 25 periods | | | |
| | MTBF | 2413.9K hrs min. Tel | cordia SR-332 (Rellegre | 32 (Bellcore) ; 388.5K hrs min. MIL-HDBK-217F (25°C) | | | | | | |
| OTHERS | DIMENSION | 167*67*35mm (L*W*H) | | | | | | | | |
| THERE | | 0.6Kg; 20pcs/13.0Kg/0.89CUFT | | | | | | | | |
| OTHERS | PACKING | See page 4~5; Other type available by customer requested | | | | | | | | |
| OTHERS | PACKING PLUG | 0. 1 | | er reguested | | | | | | |
| CONNECTOR | PLUG CABLE | 0. 1 | pe available by custom | | | | | | | |

- DC voltage: The output voltage set at point measure by plug terminal & 50% load.
 Ripple & noise are measured at 20MHz by using a 12" twisted pair terminated with a 0.1 μ F & 47 μ F capacitor.
 Tolerance: includes set up tolerance, line regulation, load regulation.
- 5. Line regulation is measured from low line to high line at rated load.

- 6. Length of set up time is measured at first cold start. Turning ON/OFF the power supply may lead to increase of the set up time.

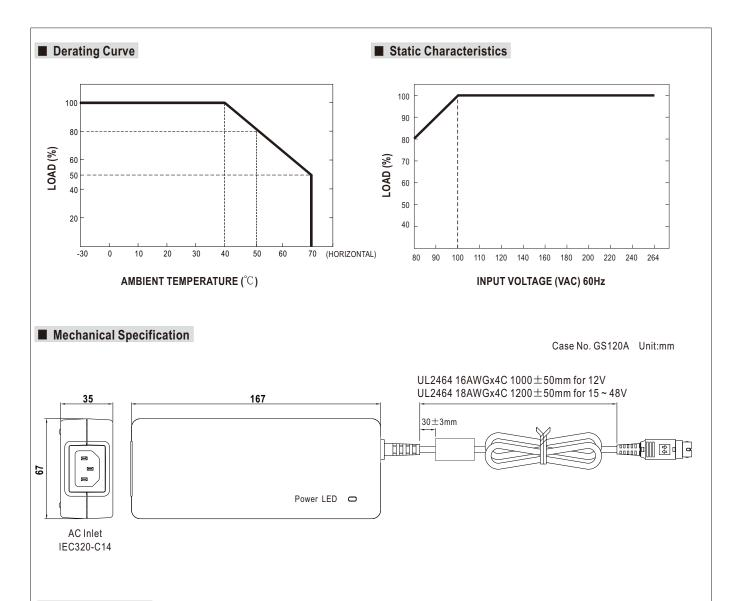
 7. Derating may be needed under low input voltages. Pleas check the derating curve for more details.

 8. The ambient temperature derating of 3.5°C/1000m with fanless models and of 5°C/1000m with fan models for operating altitude higher than 2000m(6500ft).
- 9. Optional for 1.5KVAC with BF rated.

NOTE

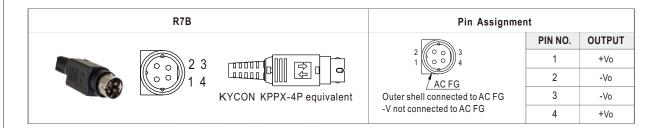
- 10. The power supply is considered as an independent unit, but the final equipment still need to re-confirm that the whole system complies with the EMC directives. For guidance on how to perform these EMC tests, please refer to "EMI testing of component power supplies." (as available on https://www.meanwell.com//Upload/PDF/EMI_statement_en.pdf)
- ※ Product Liability Disclaimer: For detailed information, please refer to https://www.meanwell.com/serviceDisclaimer.aspx





■ DC output plug

O Standard plug: R7B





O DC plug changeable through:

- (1) Customization of the standard part with an optional DC plug according to the table (MOQ applicable)
- (2) Quick adapter accessory (sold separately without MOQ)

Please refer to below table and online selection guide: https://www.meanwell.com/upload/pdf/DC_plug.pdf

Example quick adapter accessory:



Optional DC plug: (Available in customized cable or quick adapter)

| Tuning Fork Style | Type No. | А | В | С | Quick Adapter | |
|--|----------|----------------|------|------------|---|--|
| · · · | туротто. | OD | ID | L | Accessory | |
| | P1J | 5.5 | 2.1 | 11.0 | Available for 15 ~ 48V (Current rating: 7.5A max.) | |
| (Straight) | P1M | 5.5 | 2.5 | 11.0 | | |
| Min DIN 4 Din with Look (female) | Type No. | Pin Assignment | | | | |
| Min. DIN 4 Pin with Lock (female) | | PIN No. Output | | | | |
| | R7BF | 1 | +\ | ′ o | - None | |
| 23 ruuuu | | 2 | -V | 0 | | |
| 2 3 1 4 Lannand | | 3 | -V | 0 | | |
| KYCON KPJX-CM-4S equivalent | | 4 | +\ | ′ o | 1 | |
| DIN 5 Din (male) | Tuno No | Pin Assignment | | | | |
| DIN 5 Pin (male) | Type No. | PIN No. | Outp | ut |] | |
| | R1B | 1 | -V | 0 | None | |
| | | 2 | -V | 0 | | |
| $\begin{pmatrix} \begin{pmatrix} 0_{4} & 2 & 3 \\ 0 & 2 & 5 \end{pmatrix} \end{pmatrix} \qquad \boxed{\qquad}$ | | 3 | +\ | ′ o | | |
| | | 4 | -V | 0 | | |
| | | 5 | +\ | /o | | |
| NEUTDIK VI.D. NC4EV oguivalant | T N | Pin Assignment | | | | |
| NEUTRIK XLR NC4FX equivalent | Type No. | PIN No. | Outp | out | None | |
| , A | MIC4 | 1 | +\ | ' 0 | | |
| | | 2 | +\/ | ' 0 | | |
| 30 20 | | 3 | -V | 0 | | |
| | | 4 | -V | 0 | | |
| MOLEX 39-01-2060 (4.2mm) equivalent | Type No. | Pin Assignment | | | | |
| WOLEX 03-01-2000 (4.2mm) equivalent | | PIN No. | Outp | | None | |
| | C6P | 1 | +\ | - | | |
| | | 2 | +\ | - | | |
| 456 | | 3 | +\ | | | |
| 123 | | 4 | -V | | | |
| FG not connected to output connector | | 5 | -V | | | |
| 1 O not connected to output connector | | 6 | -V | 0 | | |



| AMD 4 400700 0 (0 25)ilt | Type No. | Pin Assignment | | Quick Adapter |
|--|-------------|----------------|--------|---------------|
| AMP 1-480702-0 (6.35mm) equivalent | | PIN No. | Output | Accessory |
| | C4P | 1 | +Vo | |
| | | 2 | +Vo | None |
| | | 3 | -Vo | None |
| FG not connected to output connector | | 4 | -Vo | |
| Stripped and tipped leads | Tuna Na | Pin Assignment | | |
| Stripped and tinned leads | Type No. | PIN No. | Output | |
| (red,blue) 1 2 L1 (black,white) | by customer | 1 | +Vo | None |
| Length of Land L1 by request (MW's standard length, L: <u>25</u> mm, L1: <u>5</u> mm) (NOTE: The wire color is for reference only, please refer to the actual product) | | 2 | -Vo | |

■ Installation Manual

Please refer to : http://www.meanwell.com/manual.html