







Features

- · Constant Voltage + Constant Current mode output
- · Circular shape PCB type design
- · Built-in active PFC function
- Function options: output adjustable via potentiometer;
 3 in 1 dimming
- Typical lifetime>50000 hours
- 5 years warranty

Applications

- · LED bay lighting
- · LED down lighting
- · LED spot lighting
- LED mining lighting
- · LED stage lighting

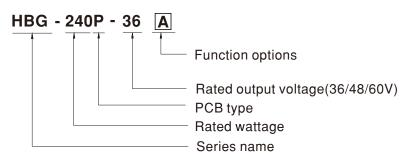
GTIN CODE

MW Search: https://www.meanwell.com/serviceGTIN.aspx

Description

HBG-240P series is a 240W AC/DC PCB type LED driver featuring the circular shape design. It operates from $90\sim305$ VAC and offers the dual mode constant voltage and constant current output models with different rated voltage ranging between 36V and 60V. Thanks to the high efficiency up to 93.5%, with the fanless design, the entire series is able to operate for -40 °C \sim +45 °C under free air convection. HBG-240P is equipped with various function options, such as dimming methodology, so as to provide the optimal design flexibility for LED lighting system.

■ Model Encoding



Туре	Function	Note
Α	lo adjustable through built-in potentiometer.	In Stock
В	3 in 1 dimming function (1~10Vdc, 10V PWM signal and resistance)	In Stock

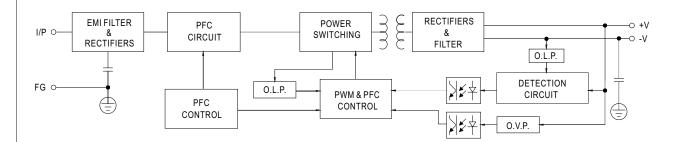


SPECIFICATION

MODEL		HBG-240P-36	HBG-240P-48	HBG-240P-60		
	DC VOLTAGE	36V	48V	60V		
OUTPUT	CONSTANT CURRENT REGION Note.2	21.6 ~ 36V	28.8 ~ 48V	36 ~ 60V		
	RATED CURRENT	6.7A	5A	4.0A		
		241.2W	240W	240W		
	RIPPLE & NOISE (max.) Note.3		250mVp-p	350mVp-p		
	THI I EE & HOTOL (Max.) Hote.5	Adjustable for A-Type only (via built-in pote		000mvp p		
	CURRENT ADJ. RANGE	4.0 ~ 6.7A	3 ~ 5A	2.4 ~ 4.0A		
	VOLTAGE TOLERANCE Note.4	±2.0%	3 ~ 5A	2.4 * 4.0A		
	LINE REGULATION	±0.5%				
	LOAD REGULATION	±0.5%				
	SETUP, RISE TIME Note.6	2500ms, 120ms / 115VAC 500ms, 120ms / 230VAC				
	HOLD UP TIME (Typ.)	15ms/115VAC,230VAC				
INPUT	VOLTAGE RANGE Note.5	90 ~ 305VAC 127 ~ 431VDC (Please refer to "STATIC CHARACTERISTIC" section)				
	FREQUENCY RANGE	47 ~ 63Hz				
	POWER FACTOR	$\label{eq:pf} \begin{split} PF & \ge 0.98/115 VAC, PF & \ge 0.94/230 VAC, PF & \ge 0.9/277 VAC \\ (Please refer to "POWER FACTOR (PF) CHARACTERISTIC" section) \end{split}$				
	TOTAL HARMONIC DISTORTION	THD< 20%(@load≧60%/115VC,230VAC; @load≧75%/277VAC) (Please refer to "TOTAL HARMONIC DISTORTION(THD)" section)				
	EFFICIENCY (Typ.)	92.5%	93%	93.5%		
	AC CURRENT	2.8A / 115VAC 1.4A / 230VAC 1.	.2A / 277VAC			
	INRUSH CURRENT(Typ.)	COLD START 75A(twidth=680µs measured at 50% Ipeak) at 230VAC; Per NEMA 410				
	MAX. No. of PSUs on 16A CIRCUIT BREAKER	2 units (circuit breaker of type B) / 3 units (circuit breaker of type C) at 230VAC				
	LEAKAGE CURRENT	<0.75mA / 277VAC				
		95 ~ 108%				
	OVER CURRENT	Constant current limiting, recovers automa	tically after fault condition is removed			
	SHORT CIRCUIT	Hiccup mode, recovers automatically after fault condition is removed.				
PROTECTION		43 ~ 52V	52 ~ 63V	62 ~ 85V		
	OVER VOLTAGE	Shut down and latch off o/p voltage, re-pow	1	92 887		
	OVER TEMPERATURE Note.11	Shut down o/p voltage, recovers automatically after temperature goes down				
	WORKING TEMP.	Ta=-40 ~ +45°C (Please refer to "OUTPUT LOAD vs TEMPERATURE" section)				
	WORKING HUMIDITY	20 ~ 95% RH non-condensing				
ENVIRONMENT	STORAGE TEMP., HUMIDITY	-40 ~ +80°C, 10 ~ 95% RH				
	TEMP. COEFFICIENT					
	VIBRATION	±0.03%/°C (0 ~ 50°C) 10 ~ 500Hz, 2G 12min./1cycle, period for 72min. each along X, Y, Z axes				
	SAFETY STANDARDS	UL8750,CSA C22.2 No.250.13-12; ENEC BS EN/EN61347-1,BS EN/EN61347-2-13,BS EN/EN62384, GB19510.1,GB19510.14,				
	WITHSTAND VOLTAGE	EAC TP TC 004 approved				
SAFETY &	WITHSTAND VOLTAGE	I/P-O/P:3.75KVAC I/P-FG:2KVAC O/P-FG:0.5KVAC				
EMC	ISOLATION RESISTANCE	I/P-O/P, I/P-FG, O/P-FG:100M Ohms / 500VDC / 25°C / 70% RH				
	EMC EMISSION	Compliance to BS EN/EN55015, BS EN/EN61000-3-2 Class C (@load ≧75%); BS EN/EN61000-3-3, GB/T 17743, GB17625.1, EAC TP TC 020				
	EMC IMMUNITY	Compliance to BS EN/EN61000-4-2,3,4,5,6,8,11, BS EN/EN61547,light industry level(surge immunity:Line-Earth:4KV, Line-Line:2KV), EAC TP TC 020				
	MTBF	2290.4K hrs min. Telcordia SR-332 (Bellco	re) 175.1Khrs min. MIL-HDBK-217F	(25℃)		
	DIMENSION	Refer to mechanical specification				
	PACKING	0.62Kg; 20pcs/13.4Kg/1.11CUFT				
NOTE	 All parameters NOT specially mentioned are measured at 230VAC input, rated current and 25°C of ambient temperature. Please refer to "DRIVING METHODS OF LED MODULE". Ripple & noise are measured at 20MHz of bandwidth by using a 12" twisted pair-wire terminated with a 0.1uf & 47uf parallel capacitor. Tolerance: includes set up tolerance, line regulation and load regulation. De-rating may be needed under low input voltages. Please refer to "STATIC CHARACTERISTIC" sections for details. Length of set up time is measured at first cold start. Turning ON/OFF the driver may lead to increase of the set up time. The driver is considered as a component that will be operated in combination with final equipment. Since EMC performance will be affected by the complete installation, the final equipment manufacturers must re-qualify EMC Directive on the complete installation again. (as available on https://www.meanwell.com//Upload/PDF/EMI_statement_en.pdf) This series meets the typical life expectancy of >50,000 hours of operation when Ta is about 45°C or less. Please refer to the warranty statement on MEAN WELL's website at http://www.meanwell.com The ambient temperature derating of 3.5°C/1000m with fanless models and of 5°C/1000m with fan models for operating altitude higher than 2000m(6500ft). All functional testing must be filled with potting,including OTP function . Product Liability Disclaimer: For detailed information, please refer to https://www.meanwell.com/serviceDisclaimer.aspx 					

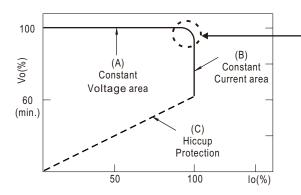
■ BLOCK DIAGRAM

fosc: 100KHz



■ DRIVING METHODS OF LED MODULE

X This series is able to work in either Constant Current mode (a direct drive way) or Constant Voltage mode (usually through additional DC/DC driver) to drive the LEDs.

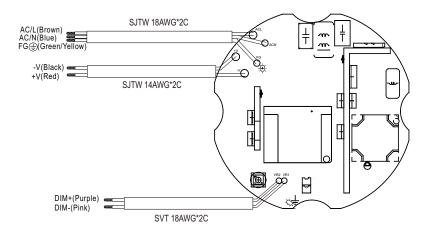


Typical output current normalized by rated current (%)

In the constant current region, the highest voltage at the output of the driver depends on the configuration of the end systems.

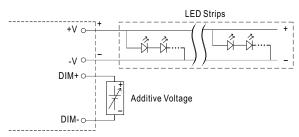
Should there be any compatibility issues, please contact MEAN WELL.

■ DIMMING OPERATION

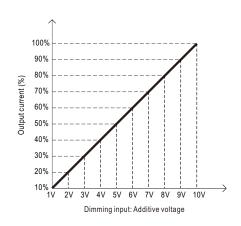


※ 3 in 1 dimming function (for B-Type)

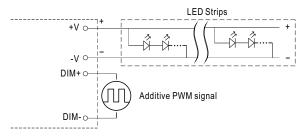
- Output constant current level can be adjusted by applying one of the three methodologies between DIM+ and DIM-: 1 ~ 10VDC, or 10V PWM signal or resistance.
- Direct connecting to LEDs is suggested. It is not suitable to be used with additional drivers.
- Dimming source current from power supply: $100\mu A$ (typ.)
- O Applying additive 1 ~ 10VDC



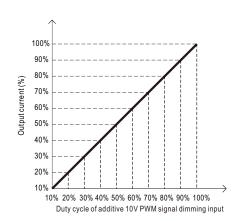
"DO NOT connect "DIM- to -V"



Applying additive 10V PWM signal (frequency range 100Hz ~ 3KHz):

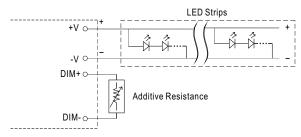


"DO NOT connect "DIM- to -V"

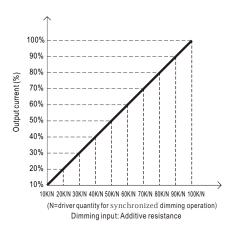




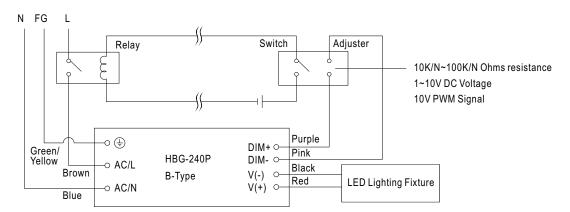
Applying additive resistance:



"DO NOT connect "DIM- to -V"

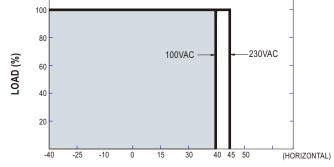


Note: In the case of turning the lighting fixture down to 0% brightness, please refer to the configuration as follow, or please contact MEAN WELL for other options.



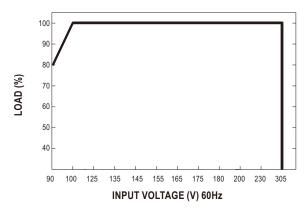
Using a switch and relay can turn ON/OFF the lighting fixture.

OUTPUT LOAD vs TEMPERATURE



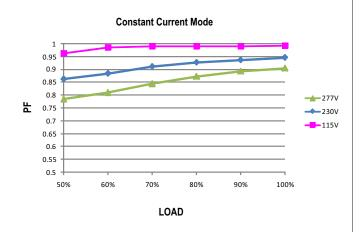
AMBIENT TEMPERATURE, Ta (°C)

■ STATIC CHARACTERISTIC

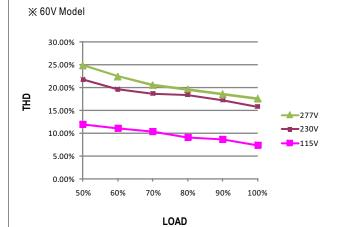


※ De-rating is needed under low input voltage.

■ POWER FACTOR (PF) CHARACTERISTIC



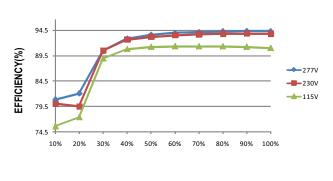
■ TOTAL HARMONIC DISTORTION (THD)



■ EFFICIENCY vs LOAD

HBG-240P series possess superior working efficiency that up to 93.5% can be reached in field applications.

※ 60V Model



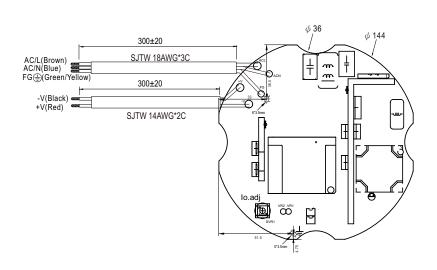
LOAD

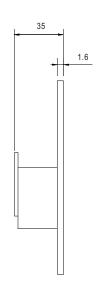


■ MECHANICAL SPECIFICATION

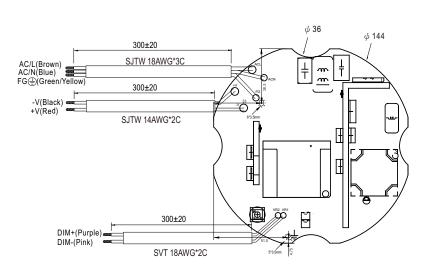
※ A-type

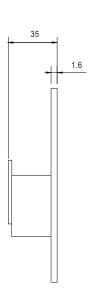
Unit:mm





※ B-type





File Name:HBG-240P-SPEC 2024-01-08